## COSYSTEM FOR ENTERPRISE RESILIENCE

III HEELLI





### EcoSystem RM\* IT Resilience Manager



Call: +61 2 8916 6391 www.enov8.com

Level 5, 14 Martin Place Sydney, NSW, 2000 Evolve with EcoSystem Govern > Measure > Standardise > Automate







### **Problem Statement**

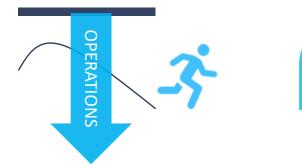
Weak IT resilience management exposes you to:

- 1. Business Processing Outages
- 2. Project and/or Delivery Delays
- 3. Lost "Time to Market" Opportunities
- 4. Customer Dissatisfaction
- 5. Brand Damage
- 6. Costly Recovery Exercises

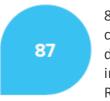


AT THE POINT YOU ENTER A CRISIS SITUATION YOU HAVE ALREADY FAILED!

THE LOSS OF OPERATIONS AND THE SUBSEQUENT REMEDIATION EFFORT CAN COSTS MILLIONS.



#### **INDUSTRY STATS:**



87: The average company downtime per year in hours. Ref: Gartner



200: The average Mean Time to Recovery (MTTR) in minutes. Ref: IT Process Institute.

\$46M: The annual cost of downtime for a Fortune 500 Company. Ref: Dun & Bradstreet

Call: +61 2 8916 6391 www.enov8.com Level 5, 14 Martin Place Sydney, NSW, 2000 Evolve with EcoSystem






### About EcoSystem RM

Enov8 propose to improve organisations IT Resilience through the establishment of a platform that drives "GMSA" across the enterprise and across the lifecycle\*.

The primary objectives of our solution is to establish transparency and "proactive" controls where there was once blind-spots & chaos.

### SHIFTING RESILIENCE LEFT!



### OUR DIFFERENTIATOR:

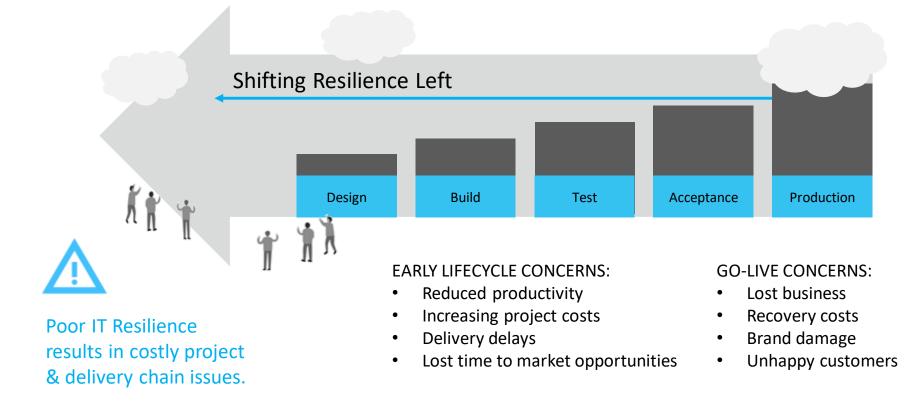
Ecosystem RM promotes enterprise IT resilience across the lifecycle (including projects & delivery) and is not limited to production.

Call: +61 2 8916 6391 www.enov8.com Level 5, 14 Martin Place Sydney, NSW, 2000 Evolve with EcoSystem





### A Cross Lifecycle View



Call: +61 2 8916 6391 www.enov8.com Level 5, 14 Martin Place Sydney, NSW, 2000 Evolve with EcoSystem Govern > Measure > Standardise > Automate







### Key Features of EcoSystem RM

- Production Resilience Dashboards & Reporting
- Non Production Resilience Dashboards & Reporting
- Advanced & Visual CMDB
- IT System & Process Modelling
- Resilience Metric Stewardship

- Knowledge Management
- Risk Management
- Event Calendaring
- Test & Audit Tracking
- Operational Run Sheets
- Resilience Orchestration &
  - Integration Methods

	=									4 <del>0</del> 1			
	An Index ( Air)									_			
	5 A	Ji the reliance the								12 - march		_	
	Apple and the second	Low ag Melon Melon (1952)	Rollinso Natura		No. 1 also dita in a	Provide in Name	Degrade Mercer	Reality of the					
a.	2 <sup>177</sup>		Sec. 10									٠	
	211	Material and Print	174g		index?;		Marrie 1	En roat					
	5-	Sector Sector 19576	Links	Liefe	Sectors 1		Claros .	Marya	1.1				
e),	2.0	Shifts - PELYSON,	i i here	Publick.	Carlos.			1		edenation of the			
		14402010102022	Marco and	R checks	Page 1999	Sec. 5	Element .	-		Point M			
	- 24	second as pro-q	Lances	Red of Street	Ears.	in the second se	Environe and a	- and		STORE VIEW	-		
	3 T.C	Sales a Group Area (1924	Manual and	Colorrowskie	bellamin.	Prove .	Exer.	Sec. 1	60	d makhada			T down
		MARLIN DE 1950	Marca and	Calor Juliu	Politica da	Bert n	and the second	8 m		States 1		No.	Julia, 1
		MALE ROUTE	Marca 200	Mark	<b>1</b> 11		and the second s	E-mail		51000		Prove States	
		MARCHINE COLUMN	1 marcan	100		Coloma of	In the second se	E- cod			and the second second		
		General of Marks	Verser		Bullbarris,		Planet.	Wite:		Autoral 1	CODER	Party .	46.0
										Robert and		-	had and he beau
		2 1 - 140 2 - 141 (16) &					_	1.64	**	fe ad er			0
					,							÷.	

Call: +61 2 8916 6391 www.enov8.com Level 5, 14 Martin Place Sydney, NSW, 2000 Evolve with EcoSystem Govern > Measure > Standardise > Automate



ecosystem 🎮



### EcoSystem RM Functional Scope

Ecosystem RM suite is designed to address the eight key dimensions described in the "Resilience Management Maturity Index".

- 1. Knowledge Management
- 2. Planning & Coordination
- 3. Risk Analysis
- 4. Metric Stewardship
- 5. Preventative Measures
- 6. Diagnostic Measures
- 7. Recovery Measures
- 8. Status Accounting & Reporting



RMMI – IT RESILIENCE MANAGEMENT MATURITY INDEX

Call: +61 2 8916 6391 www.enov8.com Level 5, 14 Martin Place Sydney, NSW, 2000 Evolve with EcoSystem



ecosystem M

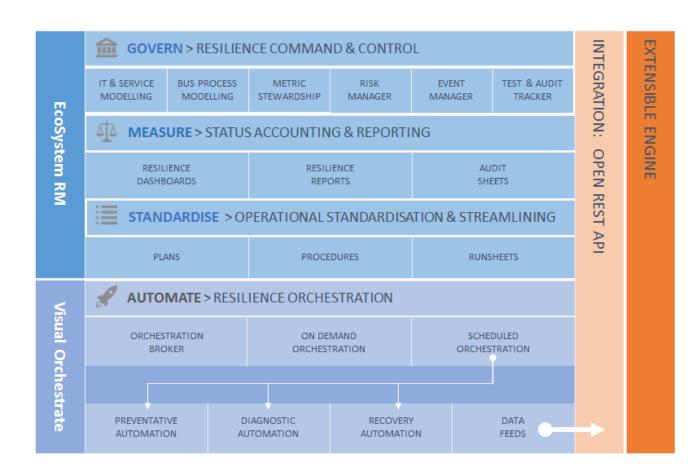


### The EcoSystem RM Operating Model

An "out of the box" IT Resilience Management" framework promoting transparency, control and productivity through an uplift in resilience:

- Governance,
- Measurement,
- Operational standardisation and
- Automation methods.





Call: +61 2 8916 6391 www.enov8.com Level 5, 14 Martin Place Sydney, NSW, 2000 Evolve with EcoSystem



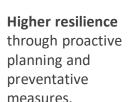


Key Benefits of establishing a **EcoSystem RM** Framework





**Knowledge Uplift** through modelling systems, business processes & there relationships.



**Better Decision** Making through information aggregation & centralisation.



**Optimization** through continuous measurement of capability

	П
ter (11) Maria	
<b>)</b> ""	

Cost avoidance through incident and crisis prevention.

Lower recovery costs through operational streamlining and use of automation.

SHIFTING RESILIENCE LEFT!

Call: +61 2 8916 6391 www.enov8.com

Level 5, 14 Martin Place Sydney, NSW, 2000

**Evolve with EcoSystem** 



# enovs Thank you

Call: +61 2 8916 6391 www.enov8.com

Level 5, 14 Martin Place Sydney, NSW 2000



114